

# Logo **Usage**Style Guidelines

Logo Designer: John Lewallen

### What's On The Mt. SAC Logo CD

Full Color Logo Pg. 3
<ul><li>jpeg file for print</li></ul>
<ul><li>jpeg file for email</li></ul>
– pdf file
<ul> <li>layered Photoshop file (tif)</li> </ul>
<ul><li>Illustrator vector file (outlined)</li></ul>
Solid Maroon Logo Pg. 4
– jpeg file for print
<ul><li>jpeg file for email</li></ul>
– pdf file
<ul><li>layered Photoshop file (tif)</li></ul>
Solid Black LogoPg. 5
– jpeg file for print
– jpeg file for email
– pdf file
<ul> <li>layered Photoshop file (tif)</li> </ul>
<ul><li>Illustrator vector file (outlined)</li></ul>
Solid White Logo Pg. 5
– jpeg file for print
– pdf file
<ul><li>layered Photoshop file (tif)</li></ul>
<ul> <li>Illustrator vector file (outlined)</li> </ul>
Two-Color Logo Pg. 6
<ul> <li>jpeg file for print</li> </ul>
– jpeg file for email
– pdf file
<ul><li>layered Photoshop file (tif)</li></ul>
<ul> <li>Illustrator vector file (outlined)</li> </ul>
College SealPg. 6
– jpeg file for print in black
<ul><li>layered Photoshop file in black (tif)</li></ul>
<ul> <li>layered Photoshop file in maroon (tif)</li> </ul>
Logo Without "Mt. San Antonio College" – Pg. 6
<ul><li>Guidelines for use</li></ul>
Headers (pdf & jpeg) Pg. 7
Templates in Word
– Memo →
– Fax
Proper Spelling & Abbr. of College Name



















Mt. San Antonio College

1100 North Grand Avenue



#### Mt. San Antonio College

## Logo Usage & Style Guidelines

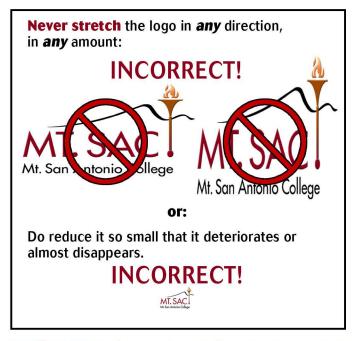
Marketing & Communication Office – ext. 4121

#### What's Covered in This Guide

- \* Accepted usage styles for Mt. San Antonio College's institutional logo
- **Guide to which logo should be used for different printing needs, including proper color**
- Proper spelling and abbreviation of the College's name
- \* Use of a tagline with logo
- \* When you may use the College Seal
- Documents already created for your convenience

#### **Proper & Improper Usage of the Logo**

It is important to maintain a high quality for the look of the College logo on all publications. This is our "face" to the community.



IMPORTANT: Design your layouts from the start so that the logo fits properly into your design. <u>Do not adjust</u> the logo proportions in any way.

\*If you need a high resolution file of any version of the logo, please contact the Marketing & Communication Office at: (909) 594-5611, ext. 4121.

#### Which Logo Will Work Best?

Depending on the type of printing job you are doing, certain versions of the logo will look better than others.

Heres a guide to the only variations of the logo you may use. (Small size files for e-mail purposes have been provided.)

**Do not** change colors on any of the logo designs!

#### **FULL COLOR LOGO**

<u>Use</u> in good quality print jobs. <u>Use</u> digital file provided.\*



**Do Not Use** in poorly printed publications.

The final printed logo should not look faded or fuzzy.

#### SOLID MAROON LOGO

<u>Use</u> in good quality print jobs. <u>Use</u> only Pantone (PMS) ink 202 <u>Use</u> digital file provided.\*

**Do Not Use** in poorly printed publications.



<u>May use</u> in printing that does not utilize PMS inks. In this case, the digital file provided will match closely enough.

#### SOLID BLACK LOGO

**Use** in black & white print jobs.

Use digital file provided.\*

<u>Use</u> is good for newspaper and similar publications.



May use whenever you have full color capabilities but want a solid, black look.

#### WHITE LOGO

Use only as 100% white art.

<u>Use</u> digital file provided.\*

**Use** is good for newspaper and similar publications.



May use over any dark

colored background (tiff–MAC necessary) or whenever you want a white logo on a black background. Please, be sure the white does not fill in because the white logo was reduced too small or the printing was poor.

#### **Proper Spelling & Abbreviation**

There are only two ways you may spell the College name:

#### **CORRECT**

Mt. San Antonio College Mt. SAC MT. SAC

Never use the following:

#### **INCORRECT!**

Mount San Antonio College

Mount SAC

Mount Sac

Mt. Sac

MSAC

You may see these used in publications and signs. This still **does not** make them correct or acceptable.

#### **Use of Taglines**

Do Not use the tag line:

Access To Quality or Your Access To Quality

This phrase has been retired.

The current logo will stand on it's own. At certain times the Marketing & Communication Office may inform the campus to use a tag line for a specific period of time.


#### **Headers for Forms You Create**

The CD contains artwork in a boxed header format.

You can use these to place at the top or bottom of a form you have created. Just place them as you would any artwork file.

As with the logo, **do not stretch** the header. Use it as provided.

Black & White Version



Color Version



#### **Documents Already Created for You**

#### College Letterhead:

Order these from the warehouse.



MT-SACE
TO SERVICE THE SERVICE

#10 Envelope:

Order these from the warehouse.

#### Invitational 6 1/2 x 4 3/4 Envelope:

Limited supply in stock. Plan ahead for your need in case more must be printed. Check with warehouse on quantity.



Fax:

Use the template included on the CD.\* You may personalize it with your dept. name as shown at right.



You may add your dept. name.



Memo:

Use the template included on the CD.\* You may personalize it with your dept. name as shown at right.



#### **Use of Two Color Logo**

Following the guidelines for the full-color and solid-color logos, you should be able to judge when to best use the two-color logo.

The folder labeled "Logo-All Vector" is filled with logo versions that are vectorized (outlined). These logos can not be opened by a PC and need a MAC with Illustrator. These are for vendors, such as banner makers, who frequently need these type of files.

#### Use of the College Seal

The College Seal is **not** the College logo. It is used <u>only</u> on the following:

- Diplomas
- Certificates
- Official transcripts
- Official course add cards
- Registration slips
- College Catalog
- Commencement program
- College website home page and headers
- With special permission of the President's Office

#### Use of Logo without "Mt. San Antonio College"

This version of the logo is provided on the headers you received. You can see that the full spelling of the College name is also still present. This is called "double branding," and it is important you be aware of this.

Always use the full logo with both "MT. SAC" and "Mt. San Antonio College" included. There are exceptions where you may see the name separated from the logo graphic on the College website or on the header art provided to you. But this style of logo use will be done only by the Marketing & Communications Office.

If you have further questions, please contact the Marketing & Communications Office.

**CAUTION:** There are guidelines to using the logo in this variation.



Mt. San Antonio College Seal



#### Index for Logo Files and Their Use

#### Print.jpg:

Use for most print jobs. File will only allow you to place on a white background.

#### Email.jpg:

This jpeg file is sized to be best for email purposes. Since the file size is so small and the resolution low, it is <u>not for use in print projects.</u>

#### pdf:

Use for email and when a pdf is needed.

#### tif: (Layered Photoshop file)

This file is for designers or vendors with a MAC. The logo can be pulled from the file and placed on any colored background. (Do not place any version of the logo on a color that causes the logo to be difficult to read.)

#### Illustrator vector file:

This file type is for vendors or designers who need an. outlined file. It is the type frequently needed for banner production, embroidery, trophy plaques, etc.


#### Use of Solid Black & Solid White Logo


The solid black and solid white (reverse) logos are very versatile. They will look good in high quality projects and will hold up best in projects such as newspaper ads or fliers printed on less than perfect printers.

The folder labeled "Logo-All Vector" is filled with logo versions that are vectorized (outlined). These logos can not be opened by a PC and need a MAC with Illustrator. These are for vendors, such as banner makers, who frequently need these type of files.





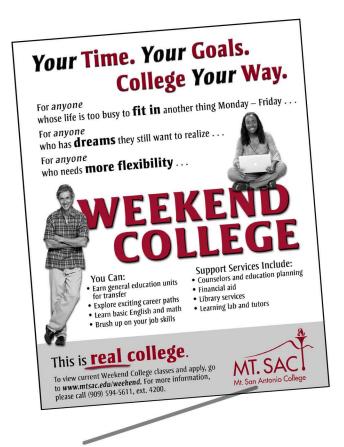




#### **Use of Maroon Color Logo**

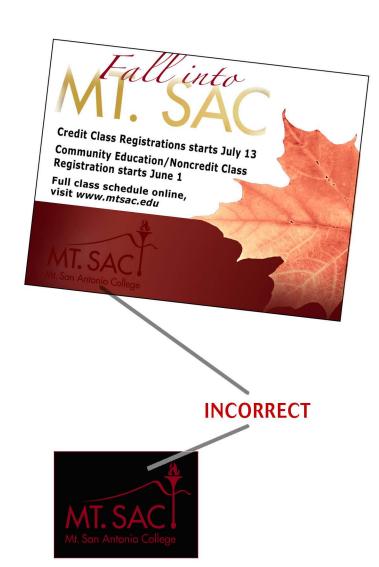
The maroon colored logo can be used on any document you desire. Here are some tips and guidelines:

- **1.** When using a print shop that is going to be printing with **Pantone ink**, you must tell them to use **PMS 202** for the maroon of the logo. They will likely prefer being provided with a solid black version they will convert.
- **2.** When printing to a **color printer** or a **digital printer** direct from the file, there is no need to be concerned about the Pantone (PMS) color. Simply use the maroon logo file provided and the color should come out in an acceptable color of maroon. (See maroon logo in this publication for sample color and look.)
- **3.** Don't place the maroon logo on any background that is dark. It will look best on a white or light background.
- **4.** Do not place the maroon logo in a black (or other dark color) box. If you are placing the logo on a dark bar or background, use the reversed white logo.



**CORRECT** 






#### **Use of Full Color Logo**

The full color logo can be used on any document you desire. Here are some tips and guidelines:

- **1. Think before you design.** Will you be printing your project on a quality color printer or copier? Because of inexpensive paper, or the condition your printer is in, will the logo come out faded or hazy? If you can not avoid these problems, it is best to simply use the solid black logo. It will generally hold up better than one with color.
- **2.** If you are in doubt about the quality of the logo and how to choose the correct file, ask someone for advice. Or you may contact the Marketing & Communication Office at the number below.
- **3.** Don't place the full-color logo on any background that is too dark. It will look best on a white, or light-to medium-colored background.
- **4.** The folder labeled "Logo-All Vector" is filled with logo versions that are vectorized (outlined). These logos can not be opened by a PC and need a MAC with Illustrator. These are for vendors, such as banner makers, who frequently need these type of files.



CORRECT



